



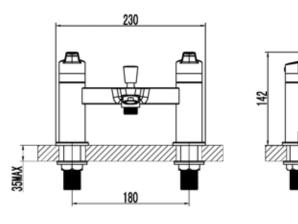


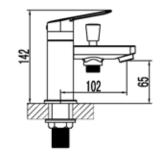


## START XTREME 92044 – BATH SHOWER MIXER









reatures & Benefits							
10 YEAR Guarantee	Low Pressure	Inlet Tail	Shower Kit Included				
Flow Straightener	Single Flow						

Specification							
Finish	Ch	rome					
Body	Bra	Brass					
Fittings	Ме	Metal backnut & washer					
Connection	3/4"	3/4" BSP threaded tail					
Min dynamic pressure				0.1			
Max dynamic pressure					5		
Max static pressure					10		
Max water temperature					60°C		
Flow rates							
Pressure	0.1	0.5	1		3		

All Pressures are in Bar.

L/min

Dimensions supplied are nominal and subject to tolerance.

18.5

26.3 46.1

7.8

Inclusion of aerator (if supplied) or restrictors (sold separately unless stated) will affect flow rate result.


Performance details are based on trials under test conditions and for guidance only.

The Company reserves the right to change product specification without prior notice.

Ce	TIT	ıca	τιο	ns



Tested at 0.2 bar



COMAP UK Ltd. Unit C6, William Way, Moss Ind Est, St Helens Rd, Leigh. Lancashire. WN7 3PT www.comaptaps.co.uk

