## DESIGNER SERIES COLLECTION DESIGNER SERIES 6 35CM BASIN 1TH



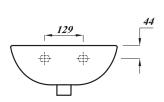
<b>Product Code</b>	DS635BA1BX
Weight (Kg)	7.5
Material	Vitreous China
Tap holes	1
Fixings	Not included
Extras	Bottle Trap - BOTRAPCH

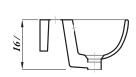
## **Key features:**

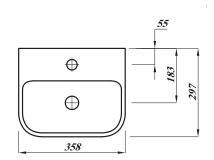
- CE Compliant
- Chrome effect overflow ring
- Internal overflow
- Thin lipped design
- Lifetime ceramic guarantee\*

## **Description:**

This is in! These thin lipped modern designed basins are made using the latest fireclay technology, our designers have hand-crafted beautiful basins with smooth lines and sharp minimal profiles. Not suitable for use with full or semi-pedestal.







All dimensions are approximate and subject to normal ceramic variation. Although every effort is made not to change the above product specification, Lecico reserve the right to do so without prior notification if necessary. \*Against manufacturers defects. Full information on guarantees available upon request.